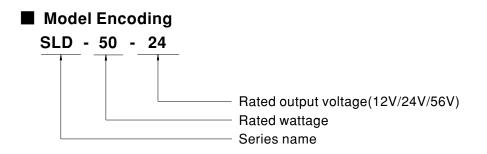


Description

SLD-50 series is a 50W AC/DC LED driver featuring the dual modes constant voltage and constant current output. SLD-50 operates from $110 \sim 305$ VAC and offers models with different rated voltage ranging between 12V and 56V. Thanks to the high efficiency up to 90%, with the fanless design, the entire series is able to operate for -20° C $\sim +90^{\circ}$ C case temperature under free air convection. SLD-50 design with low profile and linear housing which is good for signage and linear luminaire applications.





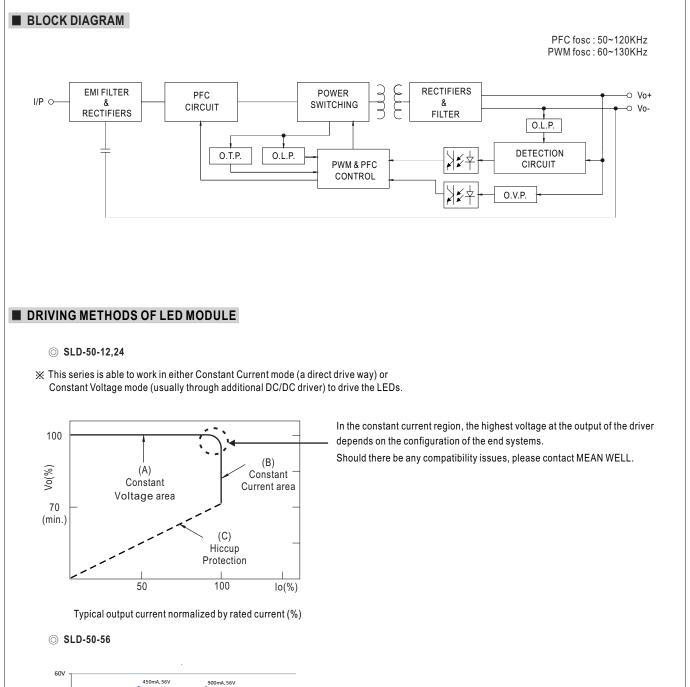
50W Constant Voltage+Constant Current LED Driver

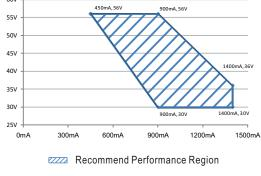
	DC VOLTAGE	12V		24V			
	CONSTANT CURRENT REGION Note.2			16.8 ~24V			
	RATED CURRENT	4.2A	2	2.1A			
	RATED POWER Note.5	50.4W		50.4W			
	RIPPLE & NOISE (max.) Note.3			240mVp-p			
OUTPUT	VOLTAGE TOLERANCE Note.4	150mVp-p					
		±4.0%		±3.0%			
	LINE REGULATION	±0.5% ±0.5%					
	LOAD REGULATION	±1.5% ±0.5%					
	SETUP, RISE TIME Note.6	500ms, 80ms 115VAC / 230VAC					
	HOLD UP TIME (Typ.)	10ms/230VAC 10ms/115VAC					
	VOLTAGE RANGE Note.5	110 ~ 305VAC 155 ~ 431VDC					
	VOLTAGE RANGE Note.5	(Please refer to "STATIC CHARACTERISTIC" section)					
	FREQUENCY RANGE	47 ~ 63Hz					
		PF≧0.97/115VAC, PF≧0.95/230VAC, PF≧0.92/277VAC@full load					
	POWER FACTOR	(Please refer to "POWER FACTOR (PF) CHARACTERISTIC" section)					
		THD<10%(@load≧60%/115VC,230VAC; @load≧75%/277VAC)					
	TOTAL HARMONIC DISTORTION	(Please refer to "TOTAL HARMONIC DISTORTION(THD)" section)					
NPUT	EFFICIENCY (Typ.)	88% 90%					
	AC CURRENT	0.6A / 115VAC 0.3A / 230VAC 0.25A/277VAC					
	INRUSH CURRENT(Typ.)						
		COLD START 50A(twidth=270µs measured at 50% lpeak) at 230VAC; Per NEMA 410					
	MAX. No. of PSUs on 16A	8 units (circuit breaker of type B) / 16 units (circuit breaker of type C) at 230VAC					
	LEAKAGE CURRENT	<0.25mA / 277VAC					
	NO LOAD POWER CONSUMPTION	<0.5W					
		95~108%					
	OVER CURRENT	Constant current limiting or Hiccup mode, recovers automatically after fault condition is removed					
	SHORT CIRCUIT	Hiccup mode, recovers automatically after fault condition is removed					
ROTECTION		14 ~ 17V 28 ~ 34V					
	OVER VOLTAGE	Shut down and latch off o/p voltage, re-power on to recover					
	OVER TEMPERATURE						
		Shut down output voltage, re-power on to recover					
	WORKING TEMP.	Tcase=-20 ~ +90°C (Please refer to " OUTPUT LOAD vs TEMPERATURE" section)					
	MAX. CASE TEMP.	Tcase=+90°C					
	WORKING HUMIDITY	20 ~ 95% RH non-condensing					
NVIRONMENT	STORAGE TEMP., HUMIDITY	-40 ~ +80℃, 10 ~ 95% RH					
	TEMP. COEFFICIENT	±0.03%/°C (0~50°C)					
	VIBRATION	10 ~ 500Hz, 2G 12min./1cycle, period for 72min. each along X, Y, Z axes					
		UL8750, CSA C22.2 No. 250.13-12, ENEC BS EN/EN61347-1, BS EN/EN61347-2-13 independent, BS EN/EN62384,					
	SAFETY STANDARDS	EAC TP TC 004, GB19510.1,GB19510.14, IS15885(Part2/Sec13) ,EN60335-1 approved					
	WITHSTAND VOLTAGE	I/P-O/P:3.75KVAC					
	ISOLATION RESISTANCE	I/P-O/P:100M Ohms / 500VDC	I/P-O/P:100M Ohms / 500VDC / 25°C / 70% RH				
		Parameter	Standard		Test Level / Note		
	EMC EMISSION	Our days to d	BS EN/EN55015(CISPR15),GB	/T 17743,			
		Conducted	EN IEC 55014-1(CISPR 14-1)				
		Radiated	BS EN/EN55015(CISPR15),GB	/T 17743,			
		Harmonic Current	EN IEC 55014-1(CISPR 14-1)	1			
ALETT			BS EN/EN61000-3-2,GB17625.		Class C @load≥60%		
SAFETY &		Voltage Flicker	BS EN/EN61000-3-3				
EMC		BS EN/EN61547 ,EN IEC 55014			T (1		
		Parameter	Standard		Test Level / Note		
		ESD	BS EN/EN61000-4-2		Level 3, 8KV air ; Level 2, 4KV contac		
		Radiated	BS EN/EN61000-4-3		Level 2		
		EFT / Burst	BS EN/EN61000-4-4		Level 2		
	EMC IMMUNITY	Surge	BS EN/EN61000-4-5		1KV/Line-Line		
		Conducted	BS EN/EN61000-4-6		Level 2		
		Magnetic Field	BS EN/EN61000-4-8		Level 2		
		Voltage Dips and Interruptions	BS EN/EN61000-4-11		70% residual volatge for 10 periods , 0% residual volatge for 0.5 periods , 40% residual volatge for 10 periods ,		
			D 000 (D 11)		70% residual volatge for 25 periods		
OTHERS	MTBF	4150.1K hrs min. Telcordia SR-332 (Bellcore); 362.8K hrs min. MIL-HDBK-217F (25℃)					
	DIMENSION	280*30*16.8mm (L*W*H)					
	PACKING	0.175Kg;64pcs/12.4Kg/ 0.67CUFT					
NOTE	 All parameters NOT specially mer Please refer to "DRIVING METHON 	entioned are measured at 230VAC input, rated current and 25℃ of ambient temperature. HODS OF LED MODULE".					
	3. Ripple & noise are measured at 2	at 20MHz of bandwidth by using a 12" twisted pair-wire terminated with a 0.1uf & 47uf parallel capacitor.					
	 De-rating may be needed under I Length of set up time is measure The driver is considered as a con complete installation, the final equ (as available on https://www.mean 	erance : includes set up tolerance, line regulation and load regulation. rating may be needed under low input voltages. Please refer to "STATIC CHARACTERISTIC" sections for details. rgth of set up time is measured at first cold start. Turning ON/OFF the driver may lead to increase of the set up time. e driver is considered as a component that will be operated in combination with final equipment. Since EMC performance will be affected by the mplete installation, the final equipment manufacturers must re-qualify EMC Directive on the complete installation again. available on https://www.meanweil.com//Upload/PDF/EML statement_en.pdf)					
	 This series meets the typical life e RCM is on a voluntary basis. Nor for commercial decoration/sign bo 	This series meets the typical life expectancy of >30,000 hours of operation when Tcase, particularly (c) point (or TMP, per DLC), is about 75 °C or less. RCM is on a voluntary basis. Non IC classification Independent LED control gear is not suitable for residential installations but recommend to be used for commercial decoration/sign board/Luminaire lighting purpose. . Please refer to the warranty statement on MEAN WELL's website at http://www.meanwell.com					



MODEL		SLD-50-56					
	RATED CURRENT	1050mA					
	RATED POWER Note.2	50.4W					
	CONSTANT CURRENT REGION Note.3						
	FULL POWER CURRENT RANGE						
OUTPUT	OPEN CIRCUIT VOLTAGE (max.)						
	CURRENT ADJ. RANGE	450-1400mA					
	CURRENT RIPPLE	5.0%(@rated cur	rent)				
	CURRENT TOLERANCE	$\pm 5\%$					
	SET UP TIME Note.5	500ms/230VAC, 1200ms/115VAC					
		110 ~ 305VAC 155VDC ~ 431VDC					
	VOLTAGE RANGE Note.2	(Please refer to "STATIC CHARACTERISTIC" ang "DRIVING METHODS OF LED MODULE"section)					
	FREQUENCY RANGE	47~63Hz					
	TREQUENCITIKANCE	PF≥0.97 / 115VAC, PF≥0.95 / 230VAC, PF≥0.92 / 277VAC at full load					
	POWER FACTOR (Typ.)	$PF \ge 0.977115VAC, PF \ge 0.957230VAC, PF \ge 0.927277VAC at 10110ad$ (Please refer to "Power Factor Characteristic" section)					
	TOTAL HARMONIC DISTORTION	THD<10% (@ load≧60% at 115VAC/230VAC ,@load≧75% at 277VAC)					
		Please refer to "TOTAL HARMONIC DISTORTION (THD)" section					
INPUT	EFFICIENCY (Typ.)	90%					
	AC CURRENT (Typ.)	0.6A / 115VAC 0.3A / 230VAC 0.25A / 277VAC					
	INRUSH CURRENT(Typ.)	COLD START 50A(twidth=270µs measured at 50% Ipeak) at 230VAC; Per NEMA 410					
	MAX. NO. of PSUs on 16A						
	CIRCUIT BREAKER	8 unit(circuit breaker of type B) / 16 units(circuit breaker of type C) at 230VAC					
	LEAKAGE CURRENT	<0.25mA/277VAC					
	NO LOAD POWER CONSUMPTION	<0.5W					
	OVER POWER	110 ~ 150%					
		Hiccup mode, recovers automatically after fault condition is removed					
PROTECTION	SHORT CIRCUIT	Hiccup mode, recovers automatically after fault condition is removed					
		61 ~ 80V					
	OVER VOLTAGE	Shut down output voltage, re-power on to recovery					
	OVER TEMPERATURE	Shut down output voltage, re-power on to recovery					
	WORKING TEMP.	Tcase=-20 ~ +90°C (Please refer to "OUTPUT LOAD vs TEMPERATURE" section)					
	MAX. CASE TEMP.	Tcase=+90°C					
ENVIRONMENT	WORKING HUMIDITY	20 ~ 95% RH non-condensing					
	STORAGE TEMP.	-40 ~ +80°C					
	TEMP. COEFFICIENT	±0.03%/°C (0~60°C)					
	VIBRATION	10 ~ 500Hz, 2G 12min./1cycle, period for 72min. each along X, Y, Z axes					
	SAFETY STANDARDS	UL8750,CSA C22.2 No. 250.13-12, ENEC BS EN/EN61347-1, BS EN/EN61347-2-13 independent, BS EN/EN62384, EAC TP TC 004, GB19510.1,GB19510.14, IS15885(Part2/Sec13),EN60335-1 approved					
	WITHSTAND VOLTAGE	I/P-O/P:3.75KVAC					
	ISOLATION RESISTANCE	I/P-O/P:100M Ohms / 500VDC / 25°C / 70% RH					
		Parameter	Standard	Test Level / Note			
		Conducted	BS EN/EN55015(CISPR15), GB/T 17743,				
		Dediated	EN IEC 55014-1(CISPR 14-1) BS EN/EN55015(CISPR15),GB/T 17743,				
	EMC EMISSION	Radiated	EN IEC 55014-1(CISPR 14-1)				
		Harmonic Current	BS EN/EN61000-3-2,GB17625.1	Class C @load≥60%			
SAFETY &		Voltage Flicker					
		•	BS EN/EN61000-3-3				
EMC		BS EN/EN61547 ,E					
		Parameter	Standard	Test Level / Note			
		ESD	BS EN/EN61000-4-2	Level 3, 8KV air ; Level 2, 4KV contact			
		Radiated	BS EN/EN61000-4-3	Level 2			
		EFT / Burst	BS EN/EN61000-4-4	Level 2			
	EMC IMMUNITY	Surge	BS EN/EN61000-4-5	1KV/Line-Line			
		Conducted	BS EN/EN61000-4-6	Level 2			
		Magnetic Field	BS EN/EN61000-4-8	Level 2			
		•	B3 EN/EN01000-4-0				
		Voltage Dips	BS EN/EN61000-4-11	70% residual volatge for 10 periods, 0% residual volatge for 0.5 periods,			
		and Interruptions		40% residual volatge for 0.5 periods ,			
				70% residual volatge for 25 periods			
	MTBF	4150.1K hrs min.	Telcordia SR-332 (Bellcore); 362.8K hrs min. MIL-HD	DBK-217F (25℃)			
OTHERS	DIMENSION	280*30*16.8mm (L*W*H)					
	PACKING	0.175Kg;64pcs/12.4Kg/ 0.67CUFT					
NOTE	 De-rating may be needed under Please refer to "DRIVING METI-4. This series meets the typical life Length of set up time is measure The driver is considered as a co-complete installation, the final ec (as available on https://www.mee Please refer to the warranty stat The ambient temperature deratir RCM is on a voluntary basis. No 	ers NOT specially mentioned are measured at 230VAC input, rated current and 25°C of ambient temperature. The provide the special of the spectancy of >30,000 hours of operation when Tcase, particularly (b) point (or TMP, per DLC), is about 75°C or less. To "DRIVING METHODS OF LED MODULE". The provide the spectancy of >30,000 hours of operation when Tcase, particularly (b) point (or TMP, per DLC), is about 75°C or less. The transformation of the spectancy of >30,000 hours of operation when Tcase, particularly (b) point (or TMP, per DLC), is about 75°C or less. The transformation of the final equipment that will be operated in combination with final equipment. Since EMC performance will be affected by the scansidered as a component that will be operated in combination with final equipment. Since EMC performance will be affected by the scansidered as a component that will be operated in combination with final equipment. Since EMC performance will be affected by the scansidered as a component that will be operated in combination with final equipment. Since EMC performance will be affected by the scalalation, the final equipment manufactures must re-qualify EMC Directive on the complete installation again. e on https://www.meanwell.com//Upload/PDF/EMI_statement_en.pdf) r to the warranty statement on MEAN WELL's website at http://www.meanwell.com at temperature derating of 3.5°C/1000m with fanless models and of 5°C/1000m with fan models for operating altitude higher than 2000m(6500ft). a voluntary basis. Non IC classification Independent LED control gear is not suitable for residential installations but recommend to be used					
	for commercial decoration/sign b X Product Liability Disclaimer : Fo		purpose. lease refer to https://www.meanwell.com/serviceDisclaimer.aspx	File Name:SLD-50-SPEC 2024-0			







File Name:SLD-50-SPEC 2024-03-12



